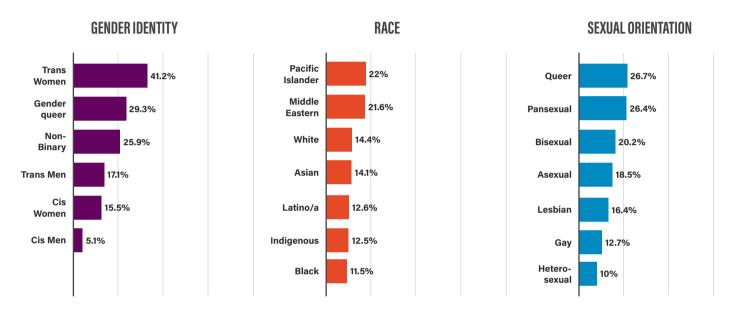


SEXUAL MISCONDUCT CAMPUS CLIMATE SURVEY RESULTS

SEXUAL ASSAULT COMPARISONS by race, gender identity, and sexual orientation

Below, the percentage of students who have experienced sexual assault, at least once, is organized by gender, race, and sexual orientation. *Sexual assault* is any unwanted physical contact of a sexual nature.



CONSENT right

Survey participants indicated how strongly they agreed whether various consent-related practices during sexual encounters were important to them.

Consent is a voluntary, non-coerced and mutually understandable communication between adults, meeting the age requirements of the State of Oregon, indicating a willingness to participate in a particular act. Consent must be freely and actively given.



CONFIDENTIAL RESOURCES FOR STUDENTS

Confidential Advocates: 503.725.5672 Student Health & Counseling: 503.725.2800 Office of Equity & Compliance: 503.725.5919

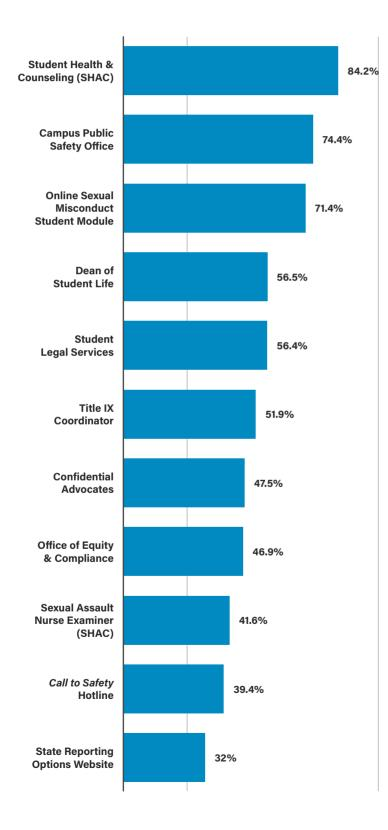
NON-CONFIDENTIAL RESOURCES & REPORTING

Title IX Coordinator: 503.725.4410 Student Affairs/Dean of Student Life: 503.725.4422 Office of Global Diversity & Inclusion: 503.725.5919

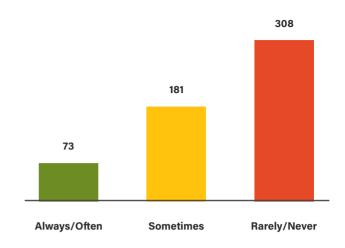
More resources: pdx.edu/sexual-assault/get-help

RESOURCE KNOWLEDGE below

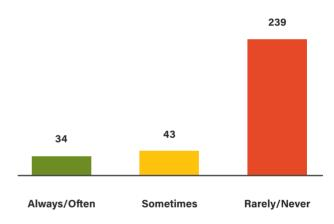
PSU and the community provides many resources related to sexual violence response. To better understand which of these resources are most visible to the student body, respondents were asked to rank how knowledgeable they were about each resource. Percentages indicate how many students are aware of each service.



CONFRONTED HARMFUL Comments on Social Media



INTERVENED WHEN SOMEONE TRIED TAKING Advantage of a drunk individual



BYSTANDER INTERVENTION above

The survey asked respondents to validate how often they acted as proactive bystanders. The most common response to all bystander behaviors is "never," meaning most harmful behaviors go unaddressed when witnessed.

